



#### Intended use

Air motors: Air motors are an accessory for dental straight and contra-angle handpieces and are used in the preparation of dentures and for polishing tooth and restoration surfaces, because they provide the necessary drive.



## **Important Details**

The MK-dent Air Motor (AM1014/ AM1016)

- is only intended for dental treatment of patients.
- is according to relevant national regulations as a medical device.

#### These provisions indicate, that

- applicable accident prevention regulations and health and safety regulations must be observed.
- only a competent user is allowed to use the product according to this instruction.
- only faultless work equipment is to be used.
- any contamination from the product must be avoided.
- patients, users and third parties are to be protected from danger.



## **Technical Facts**

MK-dent Air Motor (AM1014/ AM1016) Input speed: 5.000 - 15.000 rpm

Air input: 2,2 - 2,8 bar Air use: up to 60Nl/ min.

Connection: 4-hole standard connection, INTRAmatic connector

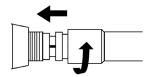
# Meaning of Symbols

REF	SN	$\triangle$	135°C		CE <sub>0123</sub>
Item No.	Serial No.	Caution!	Sterilizable in an autoclave up to max. 135°C/ 275°F	Suitable for spray- and wipe disinfection	CE-Sign

### Connection to the Treatment Unit



Before first use and after each use, reprocess the Air Motor. Always use dry, cleaned and decontaminated compressed air. Premature wear from contaminated and humid compressed air can shorten the lifetime of the product.



Place the connection of the turbing on the Air Motor and turn the thread until stop.

## **Spray Regulation**



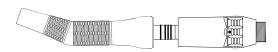
Regulate the amount of water by turning the regulation ring at the back of the Air Motor.

### Checking the Compressed Air with a Manometer

Install the manometer between tubing and Air Motor. The following values should be displayed:

Forced Air (F.A./ T.R.) = 2,2 - 2,8 bar Return Air (R.A./ R.L.) < 1,1 bar Water (W.) = 0,8 - 2,5 bar Spray Air (S.A./ Spr.L.) = 1,0 - 4,0 bar

# Connecting to the INTRAmatic-connection of Handpieces

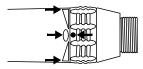


Place the handpiece on the Air Motor until it audibly locks in place.



In order to avoid damage to the driver, do not attach or release the Air Motor while the handpiece is in movement.

# **Speed Control/ Change Direction of Rotation**



Turn the control ring to change the speed and the rotation direction.

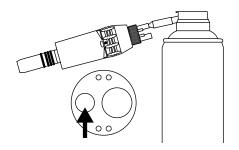
### Disinfektion

The MK-dent Air Motor can be disinfected externally. Only use DGHM/VAH listed chemical disinfectant for spray and wipe disinfection.



Don't place the Air Motor in disinfectant baths. Results are mulfunctions.

### **Lubrication with Oil**



Use "MK-dent Premium Service Oil" for care and lubrication. Remove the Air Motor from the tubing, attach the enclosed MK-dent oil adapter on the oil can and spray for 1-2 seconds in the smaller one of the two large pipelines (see drawing).

### Sterilization



Sterilization in an autoclave is not applicable to air motors.

## Storage

The cleaned instruments must be stored low-germ and protected from dust in a dry, dark and cool room.



#### Caution

Stop working with the contra angle handpiece by higher and irregular running noise, significant vibrations, overheating, and optical damaging. Please contact in these cases an authorized by the manufacturer repair center or your dental-depot.

### Warranty

MK-dent provides the end user a warranty for proper function, immaculate material and workmanship for the period of 12 months after purchasing. Relevant for this is the invoice date.

In case of justified complaints MK-dent carries out a free repair or a possible free replacement. This will be decided by MK-dent.

Other claims of any kind, in particular damage compensation are excluded. In the event of default, gross negligence or intent, this shall only apply unless there are compelling legal regulations.

MK-dent is not liable for defects and their consequences that have arisen whose arising may be due to natural wear, improper handling, improper cleaning, or maintenance, non-compliance with operating or manual instructions,

calcination or corrosion, contaminated air and water supply or chemical or electrical influences that are unusual or not permitted according to MK-dent's instruction for use or to other manufacturer's instructions.

The warranty does usually not cover lamps, light conductors made of glass fibers, glassware, rubber parts and the color fastness of plastic parts.

All liability is excluded if defects or their consequences arise because of interventions or modifications on the product by the end user or by a third party not authorized by MK-dent.

Warranty claims will only be accepted if the product is submitted with a proof of purchase in the form of an invoice or a copy of the delivery note. Dealer, purchase date, model and serial number must be clearly visible.

Phone: +49 (0)4532 40049 0
Fax: +49 (0)4532 40049 10
Email: info@mk-dent.com
Web: www.mk-dent.com